EF234302 Object-Oriented Programming (D)

Final Exam

Starting date: 13 December 2023

Deadline: 22 December 2023, 23:59 WIB. Penalty: 0.15% of grade/minute of

tardiness.

Exam type: Open, Teamwork/Group (up to three students, it can be from class D only,

class IUP only, or the combination of class D & IUP)

Send to: MM Irfan Subakti <yifana@gmail.com>

CC to Michael Ariel Manihuruk <michaelariel8@gmail.com>, Mashita Dewi <mashitaad@gmail.com> & Adam Haidar Azizi

<adamhadaizi2002@gmail.com> with the subject:

EF234302_OOP(D)_FIN_ StudentID1_Name1_StudentID2_Name2

File type & format: A zip file containing the source codes (the project files), Report.PDF &

Declaration(s).PDF. One declaration file per student. So, if a group has 3

members, then there will be 3 declaration files.

Filename format: EF234302_OOP(D)_FIN_ StudentID1_Name1_StudentID2_Name2.ZIP

Team Project

In this exam, based on everything that we have learned, you have to build your GUI-socket-based client-server application.

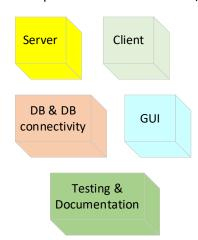
Examples of this application are:

- Game + chat
- "Social media"
- Collaboration app
- Interactive portal
- Any "startup" app
- Whatever you think it's cool!

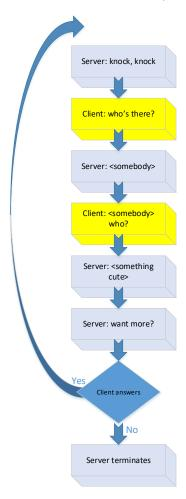
Feature

Pay attention to the following features

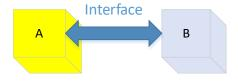
- Immediately decided what's the topic/title of your project
- Distribution of work. In this case, your team members should come up with her/his specification as well as her/his job description



- Need to clearly describe the specification and document interface: generic term, it's not necessarily using Java interface
- All protocols and flow charts need to be clearly described. E.g., Knock-knock serverclient communication protocol



• Think about test cases



- o A design test case for B, since A uses B's functions
- o B design test case for A, since B uses A's functions
- Clearly describe:
 - \circ Design: Specification \rightarrow Design \rightarrow Implementation
 - Product's documentation
 - User-level
 - Performance criteria
 - How to install the system (installation)
 - Troubleshooting
 - Develop & use test plans
 - E.g., stubs

- Multithreaded
- Distributed testing
- Need to take care carefully:
 - Server down → the client should know this
 - Client down → the server should know this
 - **Exception handling**
 - Connection *error* when a server *down*
 - Connection error when a client down

Grading

The grading of your works is based on the following.

[20 points] Design Implementation [50 points] Analysis/evaluation [25 points] Conclusion [5 points]

Total: [100 points]

Declaration

To avoid plagiarism/cheating, every student needs to pledge and declare, and then she/he must submit her/his signed pledge and declaration as in the following. Failing to do so will result in getting a 0 (zero) grade. Attach the **scanned/photo** of your *declaration* to your report.

"By the name of Allah (God) Almighty, herewith I pledge and truly declare that I have solved the final exam by myself, didn't do any cheating by any means, didn't do any plagiarism, and didn't accept anybody's help by any means. I am going to accept all of the consequences by any means if it has proven that I have been done any cheating and/or plagiarism."

```
[Place, e.g., Surabaya], [date, e.g., 22 December 2023]
```

<Signed>

[Full name, e.g., Kinanti Wedariningsih] [StudentID, e.g., 05112240000xxx]

Final task

Make a report of this project, namely Report. PDF, about what you have done, the output, pseudocode, everything that has been described above, and whatever you think it's important.

To maintain fairness for your awarded grade, state clearly in your report, the job descriptions and the percentage (distribution) of work, along with the contribution(s) for each member in your group. E.g., Kinanti Wedariningsih 55% [state Kinanti's contribution(s) here], and Sudiyanto Boiman 45% [state Sudiyanto's contribution(s) here]. Include this distribution and contribution section in your Report.PDF.

Then Report.PDF needed to be compressed (zipped). Rename the ZIP file to EF234302 OOP(D) FIN StudentID1 Name1 StudentID2 Name2.ZIP. All involved files in your project (the source codes and everything), as well as all of your declaration files needed to be added to the ZIP file.

Have a nice day! Good luck, guys! 😊

